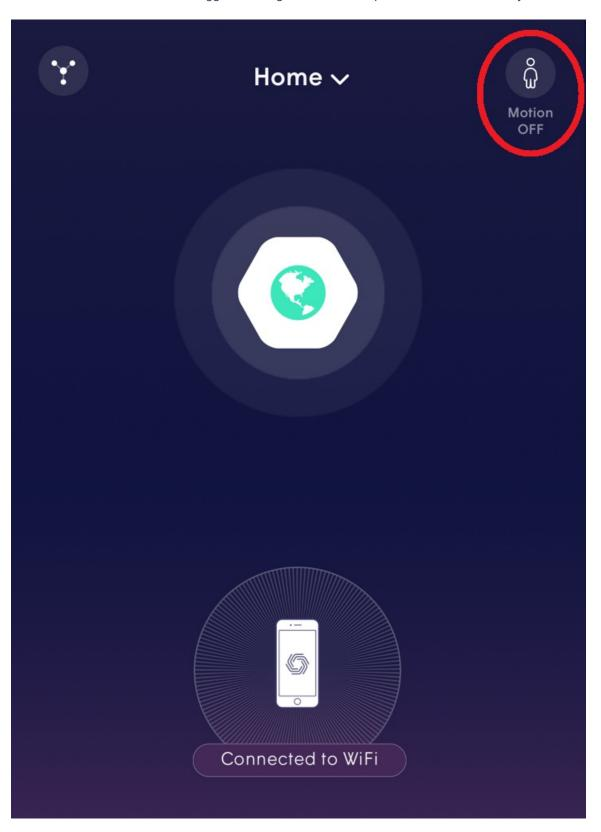
How do I enable Plume Sense?

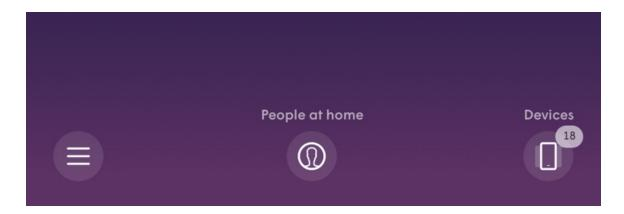
Last Modified on 04/01/2021 1:43 pm EDT

<u>iOS</u>

From the home screen, tap on the Plume Sense icon.

Slide the Wi-Fi Motion detection toggle to the right. It can take up to two minutes for the system to be enabled.





Android


From the home screen, tap on the menu button and choose Physical Security.

Slide the Motion Detection toggle to the right.





Motion detection is on



All motion will be detected for alerts and history.

 \sim

Motion Sensitivity

High

Pet exceptions enabled

☐ Motion detection devices

14 devices used in motion detection



Home

Alerts are turned off while at home

